To <u>segment</u> is to separate the sounds in a word. To <u>blend</u> is to put sounds together to make a word.

Segment Words	Blend Words
[rice] → [r / i / ce]	$[r / i / ce] \rightarrow [rice]$
[snow] → [s / n / ow]	$[s/n/ow] \rightarrow [snow]$

# Segmenting and Blending

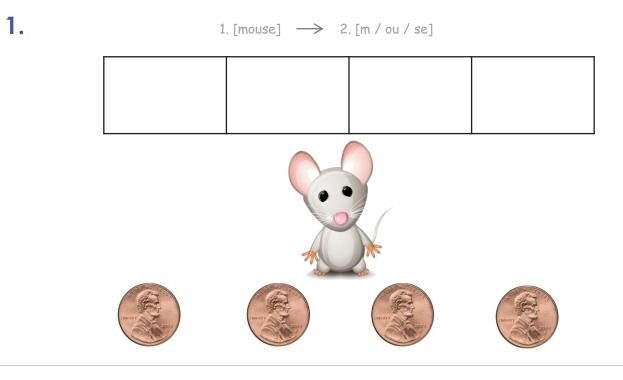







1. Listen to the word.

- 2. Segment the word. Hint: Separate each sound.
- 3. Use a marker or write a  $\checkmark$  to represent each sound.
- 4. Blend the sounds to make the word.



2.

1. [fish]  $\longrightarrow$  2. [f / i / sh]



1. Listen to the word.

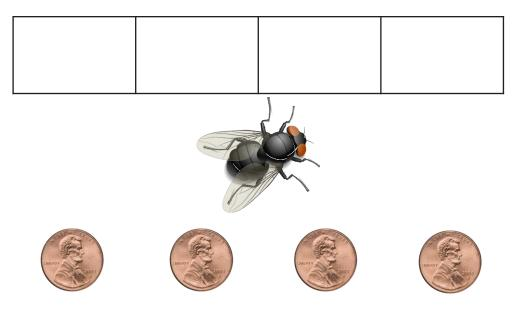
- 2. Segment the word. Hint: Separate each sound.
- 3. Use a marker or write a  $\checkmark$  to represent each sound.
- 4. Blend the sounds to make the word.

1. [tree] → 2. [t/r/ee]

4.

3.

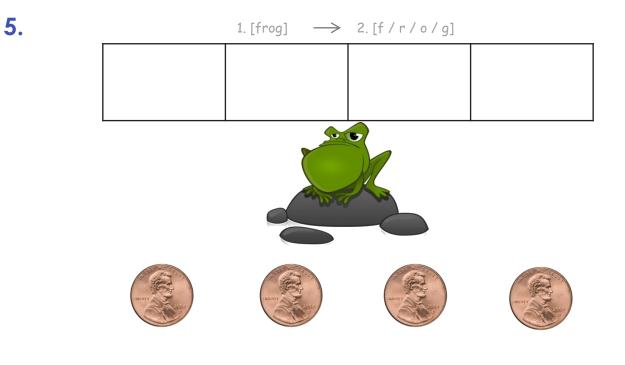






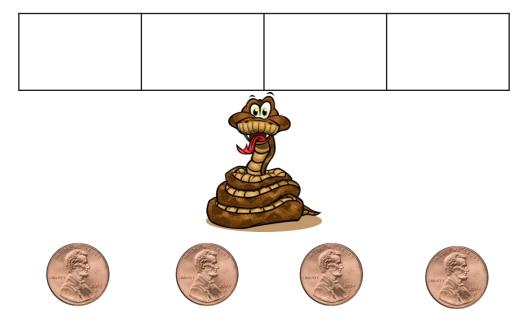
1. Listen to the word.

- 2. Segment the word. Hint: Separate each sound.
- 3. Use a marker or write a  $\checkmark$  to represent each sound.
- 4. Blend the sounds to make the word.



6.

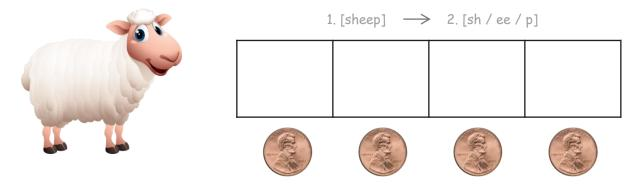
1. [snake] → 2. [s / n / a / ke]





### **Skill Closure**

- 1. Listen to the word.
- 2. Segment the word. Hint: Separate each sound.
- 3. Use a marker or write a  $\checkmark$  to represent each sound.
- 4. Blend the sounds to make the word.




### **Concept Closure**

What is the difference between segmenting and blending? "The difference between segmenting and blending is..."

#### **Summary Closure**

# What did you learn today about segmenting and

blending sounds? (Pair-Share) Use words from the word bank.




We will segment and blend sounds.

**Periodic Review 1** 

### Segment the sounds. Blend to make the word.



1. [knife]  $\longrightarrow$  2. [kn / i / fe]





1. [cup] → 2. [c / u / p]







We will segment and blend sounds.

Periodic Review 2

### Segment the sounds. Blend to make the word.



1. [cat] → 2. [c / a / t]







# Segment the sounds. Blend to make the word.

